
ATTENUATORS

Type N, up to 6 GHz, 100 Watts

SPECIFICATIONS:

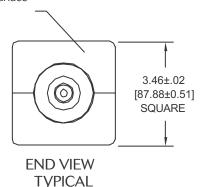
RoHS Compliant

Models: XN100W-XX, XN100W-XXF & XN100W-XXM



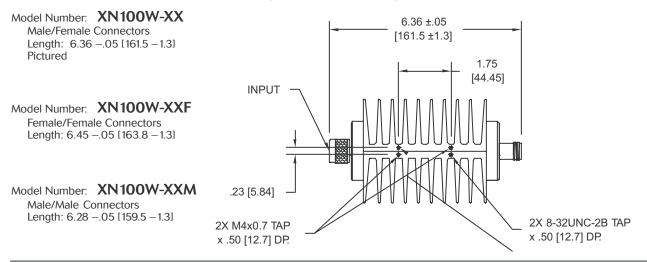


Custom Mtg. hole Config. may be Added to this Surface



Units must be Mounted in such a way as to Allow for Free Air Flow Around fins to Assure Performance

Note: Units are Unidirectional, Therefore Input Connector MUST be specified & will be Indicated on Unit



HOW TO ORDER:

Model Number: XN100W-XX Freq. Range 1 = DC - 1.5 GHz 2 = DC - 2.5 GHz 6 = DC - 6 GHz

Connector Configuration
= Male/Female
(Male Input)
F = Fem/Fem M = Male/Male FM = Female/Male (Female Input) dB Value

Ordering Examples:

Model Number: 1N100W-1 DC - 1.5 GHz, 1 dB; Type N - Male/Fem

Model Number: 2N100W-3F

DC - 2.5 GHz, 3 dB; Type N - Fem/Fem

Model Number: 6N100W-20FM DC - 6 GHz, 20 dB; Type N - Female/Male

Note: Dimensions in Brackets are Expressed in Millimeters and are for Reference Only. Design specifications are subject to change without notice. Contact factory for technical specifications before purchasing or use.

XN 100W-ATT: REV N

